

### **Food Storage Series**

Fridge, Freezer, Combo

## ReFlex

# ProSpec

### featuring



**SKOPE-connect™** puts you in control

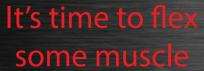



**R290 Natural Refrigerant** a green choice











# ReFlex

Reliable Strength. Incredible Technology

Unrivalled features at exceptional value

Reduce your energy costs & carbon footprint

Ultra-precise food storage temperatures

Manage, monitor, control from your smartphone

Legendary SKOPE toughness

Award winning series



SKOPE-connect™



**R290 Natural Refrigerant** 

skope.com

### **ReFlex™ Series**

### **Underbench**

### **Food Storage**

### Fridge or Freezer

### **GN Compatible**

The award winning ReFlex underbench fridges and freezers provide durable, long-lasting quality and modern features at exceptional value. Designed for food service businesses looking to maximize every dollar, ReFlex combines cutting edge power savings and the time-saving advantages of the free SKOPE-connect app, with traditional SKOPE toughness and temperature consistency.



### ReFlex







RF7.UBR.2.SD (Fridge) RF7.UBF.2.SD (Freezer)



RF7.UBR.2.GD (Fridge)



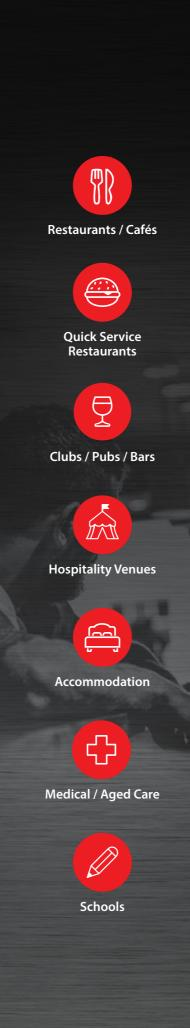
RF7.UBR.3.SD (Fridge) RF7.UBF.3.SD (Freezer) RF7.UBR.3.GD (Glass Door Fridge)



Standard finish: 304 Stainless Steel\*\*
Standard Models: 1, 2, 3 & 4 solid door fridge, 2 & 3 glass door fridge, 1, 2 & 3 solid door freezer







### **Quick Guide**

- Premium build quality
- Monitor and control with the free SKOPE-connect™ app
- Very good energy efficiency
- Operates in 40°C ambient\*
- R290 Natural Refrigerant with minimal environmental impact
- ✓ Premium quality 304 stainless steel outer and inner\*\*
- Stainless steel benchtop as standard
- Easy-to-service refrigeration cartridge system
- Fridge or freezer models available
- Wide range of models available; 1 to 4 solid doors, 2 & 3 glass doors
- Award winning series

Benefits
Built in design to save space
Consistent temperature for food safety
Easy to find stored products
Extra security
Convenient, reliable closure
Reliable door seal for improved efficiency
Very durable and easy to clean
Eliminates condensation
Comfortable and convenient access
For easy installation, positioning & relocation

### **Options**

### Notes

• 1 year extended warranty

\*excluding 1 door fridge and freezer \*\*430 Stainless Steel used in some small functional areas of the cabinet.







### **ReFlex™ Series**

### **Underbench**

### **Cabinet**

Solid Doors
Stainless Steel, self closing, lockable, swing

Glass Doors
Double glazed, double Low-E Argon

Shelves
Grey Plastic Coated Wire

Breathes from/Expels to
External & Internal
304 AISI Stainless Steel

Coved Floor
Yes

Worktop (45mm thick)
Stainless Steel over insulating cyclopentane foamed core (excluding 1 door models)

### **Performance**

Temperature Range

M1 Fridge: -1 to 4°C (adjustable with SKOPE-connect -2 to 10°C, 1 door adjustable 1 to 15°C)

L1 Freezer: -21 to -18°C (adjustable with SKOPE-connect -26 to -12°C)

Climate Class 5 (Heavy Duty) 40°C / 40%RH

Maximum Ambient Temperature 40°C (1 door fridge and freezer 30°C)

### Refrigeration

ControllerElectronic with SKOPE- connect™ConnectivityVia BluetoothSystemSide Mount, Removable, Self Contained (1 door fridge and freezer built-in system)RefrigerantR290 Natural Refrigerant (1 door fridge R600a)DrainageNo plumbing required

### **Electrical**

RF6.UBR.1.SD RF6.UBF.1.SD

Power Supply

220-240 Volts a.c 50 Hz single phase supply

Plug

10 Amp 3 pin & 2.6m cable (1 door models 2m)
where applicable cabinets are supplied with correct regional plug types

Front Side Top

### **Specifications**

	Model ID	Fridge/Freezer	Doors	Door Type	Door Hinge	External Dimensions (W x D x H* mm)	Adjustable Shelves (No.)	Adjustable Shelves Size (W x D mm)	Interior Lighting**	Total Floor Area (m2)	Weight (kg)	Gross Internal Volume (litres)	Refrigerant / Charge	Current Draw (Amps)	Nominal Capacity (Watts)
·	RF6.UBR.1.SD	Fridge	1	Solid	RH	600 x 635 x 850	2	470 x 395 490 x 180 (rests on floor)	No	0.38	50	129	R600a/54g	1.0	200
	RF6.UBF.1.SD	Freezer	1	Solid	RH	600 x 635 x 850	2	470 x 395 490 x 180 (rests on floor)	No	0.38	52	129	R290/40g	1.5	250
	RF7.UBR.2.SD	Fridge	2	Solid	LH/RH	1290 x 700 x 855	4	395 x 510	1	0.90	106	248	R290 / 80g	2.0	450
	RF7.UBF.2.SD	Freezer	2	Solid	LH/RH	1290 x 700 x 855	4	395 x 510	1	0.90	112	248	R290 / 90g	4.0	500
100	RF7.UBR.2.GD	Fridge	2	Glass	LH/RH	1290 x 730 x 855	4	395 x 510	1	0.90	116	248	R290 / 80g	2.0	450
	RF7.UBR.3.SD	Fridge	3	Solid	LH/LH/RH	1750 x 700 x 855	6	395 x 510 (Outer) 455 x 510 (Middle)	2	1.23	130	387	R290 / 95g	2.0	650
	RF7.UBF.3.SD	Freezer	3	Solid	LH/LH/RH	1750 x 700 x 855	6	395 x 510 (Outer) 455 x 510 (Middle)	2	1.23	136	387	R290 / 90g	4.0	500
	RF7.UBR.3.GD	Fridge	3	Glass	LH/LH/RH	1750 x 730 x 855	6	395 x 510 (Outer) 455 x 510 (Middle)	2	1.28	135	387	R290 / 95g	2.0	650
	RF7.UBR.4.SD	Fridge	4	Solid	LH/LH/RH/RH	2210 x 700 x 855	8	395 x 510 (Outer) 455 x 510 (Middle)	3	1.55	155	526	R290 / 95g	2.0	650

<sup>\*</sup> Cabinet height with fitted castors: 855mm. Cabinet height variation with supplied adjustable legs: 865 - 905mm. Cabinet height with no castors or legs: 720mm.

Before installing these cabinets please refer to the models specification sheet for dimensional tolerances and ventilation requirements

For full product technical and specification information always refer to the models specification sheet; download at skope.com

\*\*\* Door Activated Interior Lighting (not available on 1 door models)

Underbench: 400mm 4W LED

### **ReFlex™ Series**

### Upright

### **Food Storage**

### Fridge, Freezer

or Combo

The award winning ReFlex upright food storage fridges and freezers offer premium food safety security and smart asset management features at accessible prices. ReFlex uprights are where cutting edge power savings and modern, app-based food safety solutions meet rock-solid SKOPE design principles.

### ReFlex



RF7.UPR.1.SD (Fridge) RF7.UPF.1.SD (Freezer)



RF7.UPR.2.SD (Fridge) RF7.UPF.2.SD (Freezer)

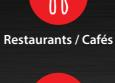


RF8.UPC.2.SD (Combo)

Standard finish: 304 Stainless Steel\*
Standard Models: 1 solid door fridge or freezer, 2 solid doors fridge or freezer or combo







Quick Service Restaurants



Clubs / Pubs / Bars



**Hospitality Venues** 



Accommodation



Medical / Aged Care



Schools

### **Quick Guide**

- Premium build quality
- Monitor and control with the free SKOPE-connect™ app
- Very good energy efficiency
- Operates in 40°C ambient
- R290 Natural Refrigerant with minimal environmental impact\*\*
- Premium quality 304 stainless steel outer and inner\*
- Easy-to-service refrigeration cartridge system
- Fridge or freezer or combo models available
- Award winning series

**Standard Features** 

Fan forced ducted airflow

Be	ne	fit	S

Consistent temperature for food safety

oor activated interior LED lighting	Easy to find stored products

 Key locks on all doors
 Extra security

 5 levels of adjustable & removable tray
 For maximum product storage flexibility

90° Stay-open door function For product reloading convenience

Heated fasciaEliminates condensationSelf closing, self sealing doorsConvenient, reliable closure

Easy grip handle design Comfortable and convenient access

Supplied with lockable front castors, non-locking rear castors (135mm) and a set of adjustable legs (120-160mm)

For easy installation, positioning & relocation

### Options

#### Notes

• 1 year extended warranty

\*430 Stainless Steel used in some small functional areas of the cabinet.

\*\* 2 door Freezer RF7.UPF.2.SD R404A







10

### **ReFlex™ Series Upright**

#### **Cabinet**

Solid Doors	Stainless Steel, self closing, lockable, swing
Shelves	Grey Plastic Coated Wire
Breathes from/Expels to	Top and Front/Top and Front
External & Internal	304 AISI Stainless Steel
Coved Floor	Yes
Worktop	N/A

### **Performance**

Temperature Range M1 Fridge: -1 to 4°C (adjustable with SKOPE-connect -2 to 10°C) L1 Freezer: less than -18°C (adjustable with SKOPE-connect -26 to -12°C) Climate Class 5 (Heavy Duty) 40°C / 40%RH (RF7.UPF.2SD 4 (Standard Duty) 30°C / 55%RH) Maximum Ambient Temperature

### Refrigeration

0		
Controller	Electronic with SKOPE- connect™	
Connectivity	Via Bluetooth	
System	Top Mount, Removable, Self Contained	
Refrigerant	R290 Natural Refrigerant (2 door freezer is R404a)	
Drainage	No plumbing required	

#### Electrical

Liectricai		
Power Supply	220-240 Volts a.c 50 Hz single phase supply	
Plug	10 Amp 3 pin & 2.3m cable (1 door models) or 2.9m (2 door models)	
	where applicable cabinets are supplied with correct regional plug types	

### **Specifications**

	Model ID	Fridge/Freezer	Doors	Door Type	Door Hinge	External Dimensions (W x D x H* mm)	Adjustable Shelves (No.)	Adjustable Shelves Size (W x D mm)	Interior Lighting**	Total Floor Area (m2)	Weight (kg)	Gross Internal Volume (litres)	Refrigerant / Charge	Current Draw (Amps)	Nominal Capacity (Watts)
	RF7.UPR.1.SD	Fridge	1	Solid	RH	680 x 760 x 1985	5	540 x 530	1	0.52	115	470	R290 / 70g	2.0	450
	RF7.UPF.1.SD	Freezer	1	Solid	RH	680 x 760 x 1985	5	540 x 530	1	0.52	122	470	R290 / 94g	4.0	550
	RF7.UPR.2.SD	Fridge	2	Solid	LH/RH	1220 x 760 x 1985	10	530 x 530	2	0.93	159	920	R290 / 90g	2.0	650
	RF7.UPF.2.SD	Freezer	2	Solid	LH/RH	1220 x 760 x 1985	10	530 x 530	2	0.93	171	920	R404A / 440g	4.0	600
00	RF8.UPC.2.SD	Fridge/Freezer	2	Solid	LH/RH	1400 x 820 x 2035	10	530 x 595	2	1.15	227	513 (×2)	R290 / 70g / 94g	6.0	450/550

<sup>\* 1 &</sup>amp; 2 door cabinet height with fitted castors: 1985mm. Cabinet height variation with supplied adjustable legs: 1995 - 2035mm. Cabinet height with no castors or legs: 1850mm.  $Combo\ height\ with\ fitted\ castors:\ 2035 mm.\ Cabinet\ height\ variation\ with\ supplied\ adjustable\ legs:\ 2045-2085 mm.\ Cabinet\ height\ with\ no\ castors\ or\ legs:\ 1915 mm.$ 

Before installing these cabinets please refer to the models specification sheet for dimensional tolerances and ventilation requirements For full product technical and specification information always refer to the models specification sheet; download at skope.com

12

Front	Side	Тор
680 680 980 980 980 980 980 980 980 9	5-0	1395
1220 1220 1220 Floor clearance*	1320	260
1400		1320

13

Floor clearance\*

<sup>\*\*</sup> Door Activated Interior Lighting

## The new mark of a professional





ActiveCore™ removable cartridge technology



2/1 Gastronorm sized stainless steel shelving



Premium badging & flat designer grille



Extra thick 80mm foam body with recessed door handles



90 deg stay-open door function & key barrel locks

# ProSpec

You need to think outside the box to create culinary excellence. So why choose cold storage that boxes you in?

Choose market-leading configuration options designed for chefs. Choose professional-grade quality refrigeration and smart technology. Choose to make your mark.



skope.com

# **ProSpec™ Series**Upright

### **Food Storage**

Fridge

2/1 GN Sized

Designed for professionals, the ProSpec Series is our best available cold storage solution with all our latest innovations combined with optimal power savings delivered through our ActiveCore™ R290 green refrigeration technology.

### ProSpec







PG21.UPR.2.SD

Standard finish: 304 Stainless Steel\* Standard Models: 1& 2 solid door fridge





**R290** natural refrigerant





Restaurants / Cafés



Quick Service Restaurants



Clubs / Pubs / Bars



**Hospitality Venues** 



Accommodation



Medical / Aged Care



Schoo

### **Quick Guide**

- Professional specification
- Obesigner styling for a seamless, minimalist look
- **⊘** Operates in 40°C ambient
- Exceptional energy efficiency
- **⊘** Monitor and control with the free SKOPE-connect<sup>™</sup> app
- Quiet operation

- **⊘** Gastronorm sized

### Standard Features Benefits

Premium grade stainless steel throughout	Long life durability
Designer look with a seamless external finish	Premium appearance with easy to clear surfaces
Fan forced ducted airflow	Maintain a consistent temperature for food safety
Extra thick 80mm foam body	Maximum strength, durability insulation and energy savings
Door activated interior LED lighting	Easy to find stored products
Coved interior floors	Very durable and easy to clean
90° stay-open door function	For product reloading convenience
Key barrel locks on all doors	Extra security

### **Options**

### Notes

• Reversible Door Hinge Kit

\*430 Stainless Steel used in some small functional areas of the cabinet.

### In development

Additional models

Comprehensive options & upgrades

### **Technical Information**

Refer Product Specification Sheets at skope.com

at skope.com







16

# **ProSpec™ Series**Upright

**Cabinet** 

Solid DoorsStainless Steel, self closing, lockable, swingShelvesStainless Steel GN2/1 on stainless steel tray slides.Breathes from/Expels toTop and Front/Top and FrontExternal & Internal304 AISI Stainless SteelCoved FloorYesWorktopN/A

**Performance** 

Temperature Range M1 Fridge: 1 to 4°C (adjustable with SKOPE-connect 1 to 15°C)

Climate Class 5 (Heavy Duty) 40°C / 40%RH

Maximum Ambient Temperature 40°C 40°C

Refrigeration

 Controller
 Electronic with SKOPE- connect™

 Connectivity
 Via Bluetooth

 System
 ActiveCore Removeable Cartridge Top Mount, Self Contained

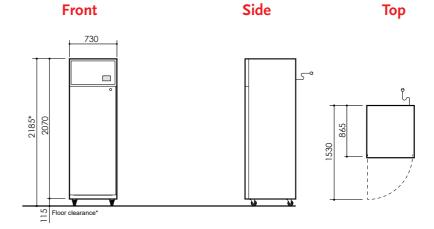
 Refrigerant
 R290 Natural Refrigerant

 Drainage
 No plumbing required

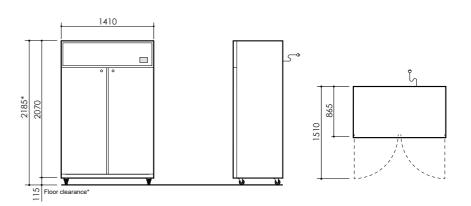
**Electrical** 

Power Supply
220-240 Volts a.c 50 Hz single phase supply
Plug
10 Amp 3 pin & 2.6m cable
where applicable cabinets are supplied with correct regional plug types

PG21.UPR.1.SD



PG21.UPR.2.SD



19

### **Specifications**

	Model ID	Fridge/Freezer	Doors	Door Type	Door Hinge	External Dimensions (W x D x H* mm)	Adjustable Shelves (No.)	Adjustable Shelves Size (W x D mm)	e Interior Lighting**	Total Floor Area (m2)	Weight (kg)	Gross Internal Volume (litres)	Refrigerant / Charge	Current Draw (Amps)	Nominal Capacity (Watts)
_	PG21.UPR.1.SD	Fridge	1	Solid	RH	730 x 865 x 2185	5	GN 2/1 - 530 x 650	1	0.63	150	572	R290/99g	3.0	740
	PG21.UPR.2.SD	Fridge	2	Solid	LH/RH	1410 x 865 x 2185	10	GN 2/1 - 530 x 650	2	1.21	230	1266	R290/99g	3.0	740

<sup>\*</sup> Cabinet height with fitted castors; (2185-2200mm): with optional height adjustable legs (2220-2250mm): No Castors (2070mm)
Before installing these cabinets- please refer to the models specification sheet for dimensional tolerances and ventilation requirements

18

<sup>\*\*</sup>Door activated interior lighting 1400mm, 16W LED

For full product technical and specification information- always refer to the models specification sheet; download at www.skope.com



### **SKOPE Funding**

### Enjoy Peace of Mind with a Tailored Ownership Plan

### Own Me - Ownership Plan

- ✓ Free up cashflow
- Extend your warranty protection
- Annual planned maintenance included
- Flexible term, choice of 1, 2, 3, 4 or 5 years
- Affordable monthly payments
- No end of term balloon or residual payment
- Ownership at end of term
- Load your balance sheet and claim depreciation, and GST

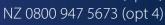
### **Quick & Easy Application**



**Apply Now Online** skope.com/funding



**By Phone**AUS 1800 121 535 (opt 4)





By Email

skopefunding@skope.com

### Head Office

New Zealand SKOPE Industries Limited 57 Princess Street PO Box 1091 Christchurch 8140 New Zealand International Tel: +64 (3) 983 3800

### **Customer Services**

Australia

Freephone: 1800 121 535 Email: skope@skope.com

New Zealand Freephone: 0800 947 5673 Email: skope@skope.com