



CD200 Multi Tank Conveyor Dishwasher W 2700mm x D 765mm x H 1445mm

Starline rack conveyors are designed and constructed with a wide range of customisable system accessories to optimise the productivity of the busiest washrooms.

The CD200 is a fully automatic rack conveyor dishwasher with a versatile prewash zone, a powerful wash zone, powerful wash zones and built in three stage EcoRinse. Configured to meet the requirements of each customer, the CD200 is a powerful dishwasher that with the right system accessories can provide a high capacity wash solution. Capable of washing 200 racks or 3,600 plate equivalents per hour, the CD200 is the perfect dishwasher for the busiest kitchens.

Since 1981 Starline dishwashers have been constructed from heavy-duty stainless steel, and are engineered specifically for local conditions and regulations. Backed by the most extensive service network and spare parts inventory in the region, your Starline CD200 will not let you down.

Standard Features

- Capacity of up to 200 racks/3,600 plate equivalents per hour
- · Rinse economiser only draws fresh water when racks are in the rinse zone
- 600mm pre-wash module
- 1200mm wash module with pre-rinse
- 600mm EcoRinse module with recirculating and final rinse stages
- Heavy-duty stainless steel construction and wash manifold
- Full width, easily removable stainless steel wash filter trays for easy cleaning
- Removable upper and lower heavy duty stainless steel wash arm cassettes
- Powerful drive with safety clutch allows the machine to wash heavy items with ease
- Easily maintained electromechanical controls
- Easily fitted to benches and other accessories
- Water consumption of just 180 litres per hour
- In-house CAD design service for every site layout
- Comprehensive 24 month Starline warranty

Includes:

- 2 x 500mm dish rack (600 70028)
- 2 x 500mm cup rack (600 70029)
- 2 x cutlery container (C660503)
- 1 x cutlery basket (C660508)

Optional System Accessories Include*:

- Dryer modules
- Sorting benches
- Custom scrap stations
- Pre-rinse troughs
- Setdown benches
- Sideload tables
- Inlet and outlet corner pawl drives
- Straight & curved roller tables
- Heavy duty roller table limit switch



* Upgrades will impact the cost of the machine and may extend the lead time

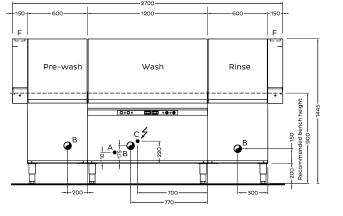


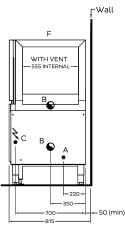




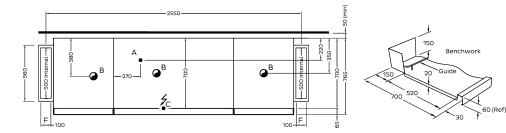
CD200

Multi Tank Conveyor Dishwasher W 2700mm x D 765mm x H 1445mm









Α	Hot water Temperature	65°C			Dimensions Width	Machine 2700	Packed 2905	
	Connection	3/4" male; hose supplied				Depth	765	875
	Pressure	200-350kPa				Height	1445	1510
	Flow	20 litres per min				Weight	340	440
	Quality	Potable - refer table				Cubicmetres		3.84
	Backflow Prevention	Atmo	osphe	eric Vacuur	n Breaker			
	Consumption	180 litres per hour				Water Quality	Min	Max
						pH	7	8
в	Waste	1.5" BSP				Hardness ppm	20	100
	Connection					Cl-		100
	Line	2" BS	Ρ			SO ₄		400
						Fe		0.1
с	Electrical	v	Hz	A/phase	max kW	Mn		0.5
	Three Phase	400	50	32	21.00	Cu		0.05
						Cl ₂		0.1

Refer operator manual for installation instructions. Isolating switch must be within 1m of, and not directly behind the machine.

designed and manufactured by Washtech using the internationally recognised ISO9001 quality management system, covering design, manufacture and final inspection, ensuring consistent high quality at all times.

All Starline products are

1509001

In line with policy to continually develop and improve its products, Washtech reserves the right to change specifications and design without notice.

WASHTECH LTD PO Box 90-548 Auckland 1142 414 Rosebank Road Avondale Auckland 1026 New Zealand Phone 09 829 0930 info@washtech.co.nz www.starline.co.nz



On call service where you are. Washtech provides full service backup, 24 hours a day, 7 days a week with factory based technicians and a comprehensive nationwide network of independent service providers. STARLINE SERVICE 09 829 0923 © Copyright Washtech 2016 Version 1903

an Ali Group Company

