


# Four Glass Sliding Door BackBar

Range: BackBar SKOPE ID: BB014

Dimensions: 2600 mm (W)  $\times$  600 mm (D)  $\times$  1025 mm (H)\*

Capacity: 860 L





A glass door under-bar fridge designed to merchandise ready-to-serve cold beverages in bars, restaurants, clubs, pubs, and cafés. Engineered to serve cold drinks at 1°C to 4°C (or adjustable up to 15°C) in ambient environments of up to 32°C. Made from powder-coated, galvanised steel with colour options, it can also be upgraded to full stainless-steel construction. The glass doors are designed for condensation protection in most environments via the double-glazed, argon-filled low-e insulated panels and heated fascia. Sliding door locks are optional. The built-in LED lights provide optimum merchandising and can be dimmed or timed to turn on and off via a free smartphone app. The fridge uses R290 natural refrigerant for ultra-low-energy consumption, low heat discharge and low noise output and can be provided in remote versions. The side-mounted fully removable refrigeration cartridge (with left and right options) is front-breathing and can be removed in line with best practice for safe servicing of flammable refrigerants. The fridge includes a controller that connects to a free app to enable the user to set temperatures and alerts, monitor temperatures and energy, and more. The fridge is certified to all Australian and New Zealand refrigeration and electrical safety standards.









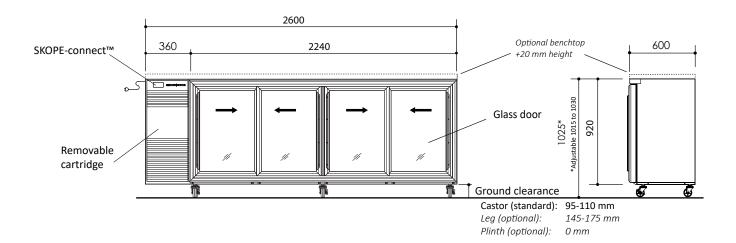







<sup>\*</sup> Height with castors is adjustable from 1015 to 1030.







#### Cabinet

Туре	BackBar		
Finish	Powdercoat galvanised steel or stainless steel		
	Туре	PU foam	
Insulation	Thickness (mm)	50	
	Blowing Agent	Cyclo-iso pent	ane (C5H10/C5H12)
	Туре	Glass sliding door (double glazed, low-e, argon filled)	
Doors	Opening Size	Height (mm)	730
		Width (mm)	460
Chalain a	Eight adjustable height plastic-coated wire shelves		oated wire shelves
Shelving	$4\times$ outer shelf (497W $\times$ 440D), $4\times$ inner shelf (555W $\times$ 440D)		
Lighting*	2 × 16 W, cool white (5500-6500K) LED strips on cabinet ceiling		

#### Dimensions<sup>†</sup>

	External	Internal	Packed
Width (mm)	2600	2140	TBC
Depth (mm)	600	530	TBC
Height (mm)	1025 (std. castors) 920 (plinth mount)	758	TBC
Weight (kg)	278		TBC
Capacity (L)	860		
Footprint (m <sup>2</sup> )	1.56		

# Ventilation (mm) Top Not required

Loading

Product Loadin	ng			
Facing	330 ml can	60	600 ml bottle	56

Not required

Rear

600 ml bottle

Not required

336

Sides

360

330 ml can

#### Performance

Product Temperature Range (°C)	1 to 4 (adjustable* from 0 to 15)	
Maximum Ambient Temperature (°C)	um Ambient Temperature (°C) 32	
Sound Lovel (dP(A))	Standard	< 66
Sound Level (dB(A))	Hush Mode*	< 62

### Greenhouse and Energy Minimum Standards (GEMS)

Star Rating	5
Product Temperature Class	M1 (-1 to 5°C)
Total Energy Consumption	8.17 kWh/24 h
Annual Running Costs	\$895 (@ \$0.30/kWh)

#### Electrical

Supply	220-240 volts a.c., 50 Hz, single phase supply
Cord	1.9 m power cord with 3-pin, 10 amp plug
Current draw (A)	4

## Refrigeration

Controller	SCS Connect (SKOPE-connect™ compatible)
System Type	Removable cartridge
Cartridge Weight (kg)	24
Refrigerant/Charge	R290/81 g
Nominal Capacity (W)	850
Heat Rejection (W)	Average 340 Peak 365
Defrost Type	Automatic, off-cycle
Drainage	No plumbing required



BB.4.GSL on the SKOPE website





<sup>\*</sup> Accessible via the free SKOPE-connect<sup>™</sup> app.

 $<sup>\</sup>dagger$  Allow for dimensional tolerances when installing the cabinet(s).