## **TOWER COUNTER SERIES**

## cossiga



#### PRODUCT FEATURES

- Sliding front doors, hinged rear door Single glazed Three adjustable shelves •
- •
- Ticket strips on shelves and deck
- Under shelf and canopy LED lights Solid glass front optional Ambient converted from heated •
- •
- Air removal fan installed in ceiling

CABINET DIMENSIONS & SPECIFICATIONS Ambient											
Model	Cabinet			Shelving no.	Display m2	Total food units	Operating Cur- rent	Connection	Voltage		
	Length mm	Depth mm	Height mm			100 X 100 mm			50/60 Hertz		
STGAB6	600	650	920	3 + base		55	0.2 Amp	10amp 3 pin plug	240V		

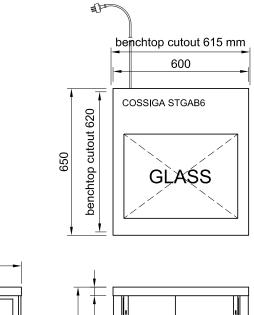
\* prior to installation see, installation guidelines, ventilation requirements and drainage options documents

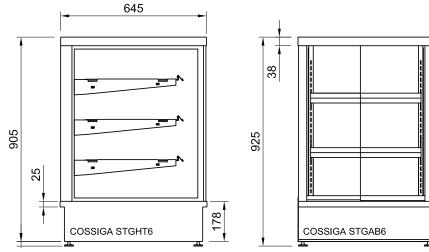
#### **ELECTRICAL POWER**

STG AB6

Electrical power cord 2200mm 3 pin 10 amp 1 phase socket required.

Maximum shelf load weight 15kg spread evenly





# STG AB9

#### **TOWER COUNTER SERIES**

# cossiga



## PRODUCT FEATURES

- Sliding doors front and rear Single glazed Three adjustable shelves •
- •
- Ticket strips on shelves and deck
- Under shelf and canopy LED lights
- •
- Solid glass front optional Ambient converted from heated
- Air removal fan installed in ceiling

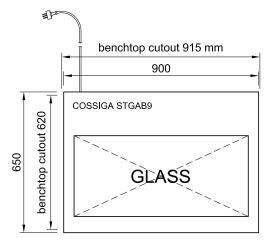
CABINET DIMENSIONS & SPECIFICATIONS Ambient											
Model	Cabinet			Shelving no.	Display m2	Total food units	Operating Cur- rent	Connection	Voltage		
	Length mm	Depth mm	Height mm			100 X 100 mm			50/60 Hertz		
STGAB9	900	650	920	3 + base		84	0.3 Amp	10amp 3 pin plug	240V		

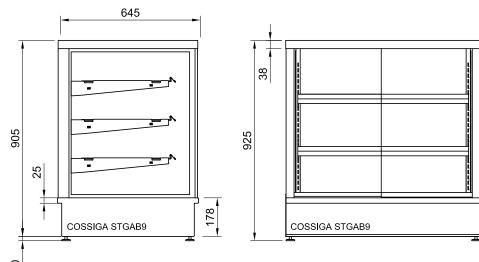
\* prior to installation see, installation guidelines, ventilation requirements and drainage options documents

#### **ELECTRICAL POWER**

Electrical power cord 2200mm 3 pin 10 amp 1 phase socket required.

Maximum shelf load weight 15kg spread evenly





# STG AB12 TOWER COUNTER SERIES

## cossiga



### PRODUCT FEATURES

- Sliding doors front and rear Single glazed Three adjustable shelves •
- •
- Ticket strips on shelves and deck
- Under shelf and canopy LED lights
- •
- Solid glass front optional Ambient converted from heated
- Air removal fan installed in ceiling

CABINET DIMENSIONS & SPECIFICATIONS Ambient											
Model	Cabinet			Shelving no.	Display m2	Total food units	Operating Cur- rent	Connection	Voltage		
	Length mm	Depth mm	Height mm			100 X 100 mm			50/60 Hertz		
STGAB12	1200	650	920	3 + base		121	0.4 Amp	10amp 3 pin plug	240V		

\* prior to installation see, installation guidelines, ventilation requirements and drainage options documents

#### **ELECTRICAL POWER**

Electrical power cord 2200mm 3 pin 10 amp 1 phase socket required.

Maximum shelf load weight 15kg spread evenly

