



Convotherm 4 easyTouch Combi Steamer

C4GST20.20CD GAS DIRECT STEAM 40 x 1/1GN or 20 x 2/1GN

- · Direct steam system
- ACS+ (Advanced Closed System +) operating modes: Steam, Combi-steam, Convection
- ACS+ Extra Functions:
 - Crisp&Tasty 5 moisture-removal settings
 - BakePro 5 levels of traditional baking
 - HumidityPro 5 humidity settings
 - Controllable fan 5 speed settings
- easyTouch 9" full-touch screen
- ConvoClean+ fully automated cleaning system with eco, express and regular modes, including optional single-measure dispensing
- Ethernet / LAN interface
- HygienicCare
- · USB port integrated in the control panel
- Steam generated by injecting water into the cooking chamber
- Right-hinged appliance door
- · Disappearing door



Standard Features

- · ACS+ operating modes:
 - Steam (30-130°C) with guaranteed steam saturation
 - Combi-steam (30-250°C) with automatic humidity adjustment
 - Convection (30-250°C) with optimised heat transfer
- HygienicCare: safety through antibacterial surfaces
 - easyTouch control panel
 - Door handle and recoil hand shower
- easyTouch user interface:
 - Full 9" full-touch screen
 - Press&Go automatic cooking using quick-select buttons
 - TrayTimer load management for different products at the same time
 - Regenerate+ flexible multi-mode regenerating function
 - ecoCooking energy-save function
 - Low-temperature cooking / Delta-T cooking
 - Cook&Hold cooking and holding in one process
 - 399 cooking profiles containing up to 20 steps
 - On-screen Help with topic-based video function
 - Starting time preselect
- · Multi-point core temperature sensor

- Door handle with safety latch
- Built-in preheat bridge
- RS232 and RS485 interface
- Data storage for HACCP figures
- Preheat and Cool down function

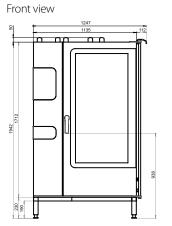
Options

- Steam and vapour removal (built-in condensation hood)
- Marine model
- · Available in various voltages
- Sous-vide sensor, with external socket
- Core temperature sensor, with external socket

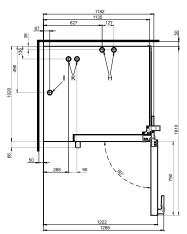


Convotherm 4 easyTouch Combi Steamer

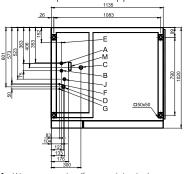
C4GST20.20CD GAS DIRECT STEAM 40 x 1/1GN or 20 x 2/1GN



View from above with wall clearances



Connection positions in appliance floor



- Water connection (for water injection)
- Water connection (for cleaning, recoil hand shower)
- Drain connection DN 50
- Electrical connection
- Equipotential bonding
- Rinse-aid connection
- Cleaning-agent connection Airvent Ø 50mm
- Ventilation port Ø 50 mm
- Gas supply
- Exhaust outlet (cooking-chamber heating element)
- Safety overflow 80 mm x 25 mm

DIMENSIONS	
Width	1247 mr
Depth	1020 mr
Height	1942 mr
Weight	374 k

PACKED DIMENSIONS

Width Depth 1410 mm 1170 mm Height
Weight (including cleaning system)
Safety clearances* 2150 mm 422 kg Right Left (larger recommended for servicing) 160 mm 50 mm Top (for ventilation)

INSTALLATION REQUIREMENTS

For precise installation instructions please refer to the units installation manual

*Heat sources must lie at a minimum distance of 500 mm from the

LOADING CAPACITY

Max. number of food containers Shelf distance Shell distance GN 1/1 (with standard loading trolley) GN 2/1 (with standard loading trolley) Max. loading weight GN 1/1 / 600 x 400 Per combi steamer Per shelf 15 kg

ELECTRICAL SUPPLY 1N~230-240VAC, 50/60Hz (1P+N+E) Rated power consumption 4.3 A 16 A RCD (GFCI), frequency converter Type A (recommended). type B/F (optional)

3 Pin plug (10 Amp) Cordset fitted

GAS SUPPLY

Gas Connection for natural or LPG Installation conditions R3/4 customer premise 230 MJ/hr Nominal gas consumption Convection power output

WATER CONNECTION

Water supply

2 x G 3/4" permanent connection, optionally including connecting pipe (min. DN13 / 1/2")

150 - 600 kPa (1.5 - 6 bar) Flow pressure

Appliance drain Permanent connection Drain version

(recommended) or funnel waste trap Type Slope for waste-water pipe DN50 (min. internal Ø: 46 mm)

WATER OUALITY

(install water treatment system if necessary)
Treated tap water for water injection
Untreated tap water for cleaning, recoil hand shower

Injection (soft water)

4-7 °dh / 70-125 ppm / 7-13 °TH / 5-9 °e 4-20 °dh / 70-360 ppm / 7-35 °TH / 5-25 °e Cleaning, recoil hand shower (hard water) **Properties**

pH Cl- (chloride) max. 60 mg/l max. 0.2 mg/l max. 150 mg/l Cl₂ (free chlorine) SO₄²- (sulphate) max. 0.1 mg/ max. 40°C Temperature Electrical conductivity min. 20 μS/cm

EMISSIONS

Heat output 12200 kJ/h / 3.39 kW 15400 kJ/h / 4.28 kW Latent heat Waste water temperature max. 80 °C Noise during operation

MOFER

Australia moffat.com.au

New Zealand moffat.co.nz

Australia Moffat Pty Limited

Victoria/Tasmania 740 Springvale Road Mulgrave, Victoria 3170 Ph 03-9518 3888 Fax 03-9518 3833 vsales@moffat.com.au www.moffat.com.au

New South Wales Ph 02-8833 4111 nswsales@moffat.com.au

South Australia Ph 03-9518 3888 vsales@moffat.com.au

Queensland Ph 07-3630 8600 aldsales@moffat.com.au

Western Australia Ph 08-9413 2400 wasales@moffat.com.au

New Zealand Moffat Limited

Christchurch 45 Illinois Drive Izone Business Hub Rolleston 7675 New Zealand Telephone +64 3-983 6600 Facsimile +64 3-983 6660 sales@moffat.co.nz

Ph +64 9-574 3150 sales@moffat.co.nz

In line with policy to continually develop and improve its products, Moffat Limited reserves the right to change specifications and design without notice

© Copyright Moffat Ltd AN.CON.S.1901



