



Convotherm 4 easyDial Combi Steamer

C4GSD20.10C GAS DIRECT STEAM 20 x 1/1GN

- Direct steam system
- ACS+ (Advanced Closed System +) operating modes: Steam, Combi-steam, Convection
- ACS+ Extra Functions:
 - Crisp&Tasty 5 moisture-removal settings
 - BakePro 5 levels of traditional baking
 - HumidityPro 5 humidity settings
 - Controllable fan 5 speed settings
- easyDial: all functions can be set on one operating level
- ConvoClean fully automatic cleaning system
- HygienicCare
- USB port integrated in the control panel
- TriColor indicator ring indicates the current operating status
- Steam generated by injecting water into the cooking chamber
- · Right-hinged appliance door





Standard Features

- ACS+ operating modes:
 - Steam (30-130°C) with guaranteed steam saturation
 - Combi-steam (30-250°C) with automatic humidity adjustment
- Convection (30-250°C) with optimised heat transfer
- HygienicCare: safety through antibacterial surfaces
 - easyDial control panel
 - Door handle and recoil hand shower
- easyDial user interface:
 - Central control unit, Convotherm Dial (C-Dial)
 - Digital display
 - Regenerating function regenerates products to their peak level
- 99 cooking profiles containing up to 9 steps
- Multi-point core temperature sensor
- Door handle with safety latch
- · Built-in preheat bridge
- RS232 and RS485 interface
- Data storage for HACCP figures
- Preheat and Cool down function
- ConvoClean fully automatic cleaning system, including optional single-measure dispensing

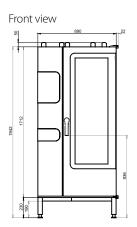
Options

- Steam and vapour removal (built-in condensation hood)
- Grill model with grease collection
- · Marine model
- Ethernet / LAN interface
- Available in various voltages
- Sous-vide sensor, with external socket
- Core temperature sensor, with external socket

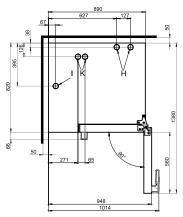


Convotherm 4 easyDial Combi Steamer

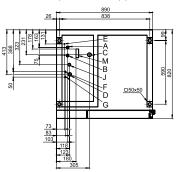
C4GSD20.10C GAS DIRECT STEAM 20 x 1/1GN



View from above with wall clearances



Connection positions in appliance floor



- Water connection (for water injection)
- Water connection (for cleaning, recoil hand shower)
- Drain connection DN 50
- Electrical connection
- Equipotential bonding
- Rinse-aid connection
- Cleaning-agent connection
- Airvent Ø 50mm
- Ventilation port Ø 50 mm
- Exhaust outlet (cooking-chamber heating element)
- M Safety overflow 80 mm x 25 mm

DIMENSIONS	
Width	890 mm
Depth	820 mm
Height	1942 mm
Weight	265 kg

PACKED DIMENSIONS Width Depth 1165 mm 970 mm Height
Weight (including cleaning system)
Safety clearances* 2150 mm 305 kg Right Left (larger recommended for servicing) 50 mm 50 mm

Top (for ventilation) *Heat sources must lie at a minimum distance of 500 m $\,$ from the

INSTALLATION REQUIREMENTS

For precise installation instructions please refer to the units installation manual

LOADING CAPACITY

Max. number of food containers	
Shelf distance	68mr
GN 1/1 (with standardloading trolley)	2
600 x 400 baking sheet	1
(with appropriate loading trolley)	
Max. loading weight GN 1/1 / 600 x 400	

Per combi steamer Per shelf 100 kg 15 kg

ELECTRICAL SUPPLY 1N~230-240VAC, 50/60Hz (1P+N+E) Rated power consumption Rated current 1.1 kW 4.3 A Fuse RCD (GFCI), frequency converter 16 A Type A (singlephase) type B/F (optional)

3 Pin plug (10 Amp) Cordset fitted

GAS SUPPLY

Gas Connection for natural or LPG customer premise 162 MJ/hr Installation conditions Nominal gas consumption Convection power output 162 M J/hr

WATER CONNECTION

Water supply 2 x G 3/4" permanent connection, optionally including connecting pipe (min. DN13 / 1/2") Flow pressure 150 - 600 kPa (1.5 - 6 bar) Appliance drain

Drain version (recommended) or funnel waste trap DN50 (min. internal Ø: 46 mm) Type Slope for waste-water pipe min 3 5% (2°

WATER QUALITY

Drinking water (install water treatment system if necessary)

Treated tap water for water injection Untreated tap water for cleaning, recoil hand shower

Total hardness

4-7 °dh / 70-125 ppm / 7-13 °TH / 5-9 °e 4-20 °dh / 70-360 ppm / 7-35 °TH / 5-25 °e Cleaning, recoil hand shower (hard water)

Properties

pH . Cl- (chloride) max. 60 mg/l Cl₂ (free chlorine) SO₄²- (sulphate) max. 0.2 mg/l max. 150 mg/l Fe (iron) max. 0.1 mg/l Temperature Electrical conductivity min. 20 μS/cm

EMISSIONS

Heat output 7100 kJ/h / 1.97 kW 8200 kJ/h / 2.28 kW Latent heat Sensible heat max. 80 °C max. 70 dBA Waste water temperature Noise during operation

MOFFR

Australia moffat.com.au

New Zealand moffat.co.nz

Australia Moffat Pty Limited

Victoria/Tasmania 740 Springvale Road Mulgrave, Victoria 3170 Ph 03-9518 3888 Fax 03-9518 3833 vsales@moffat.com.au www.moffat.com.au

New South Wales Ph 02-8833 4111 nswsales@moffat.com.au

South Australia Ph 03-9518 3888 vsales@moffat.com.au

Queensland Ph 07-3630 8600 qldsales@moffat.com.au

Western Australia Ph 08-9413 2400 wasales@moffat.com.au

New Zealand Moffat Limited

Christchurch 45 Illinois Drive Izone Business Hub Rolleston 7675 New Zealand Telephone +64 3-983 6600 Facsimile +64 3-983 6660 sales@moffat.co.nz

Ph +64 9-574 3150 sales@moffat.co.nz

In line with policy to continually develop and improve its products, Moffat Limited reserves the right to change specifications and design without notice

© Copyright Moffat Ltd AN.CON.S.1901



