



# Convotherm 4 easyDial Combi Steamer

# C4EBD20.10C ELECTRIC BOILER 20 x 1/1GN

- Boiler system
- ACS+ (Advanced Closed System +) operating modes: Steam, Combi-steam, Convection
- ACS+ Extra Functions:
  - Crisp&Tasty 5 moisture-removal settings
  - BakePro 5 levels of traditional baking
  - HumidityPro 5 humidity settings
  - Controllable fan 5 speed settings
- easyDial: all functions can be set on one operating level
- ConvoClean fully automatic cleaning system
- HygienicCare
- USB port integrated in the control panel
- TriColor indicator ring indicates the current operating status
- Steam generated by high-performance boiler outside the cooking chamber
- Right-hinged appliance door





#### **Standard Features**

- ACS+ operating modes:
- Steam (30-130°C) with guaranteed steam saturation
- Combi-steam (30-250°C) with automatic humidity adjustment
- Convection (30-250°C) with optimised heat transfer
- HygienicCare: safety through antibacterial surfaces
  - easyDial control panel
  - Door handle and recoil hand shower
- easyDial user interface:
  - Central control unit, Convotherm Dial (C-Dial)
  - Digital display
  - Regenerating function regenerates products to their peak level
- 99 cooking profiles containing up to 9 steps
- Multi-point core temperature sensor
- Door handle with safety latch
- · Built-in preheat bridge
- RS232 and RS485 interface
- Data storage for HACCP figures
- Preheat and Cool down function
- ConvoClean fully automatic cleaning system, including optional single-measure dispensing

#### **Options**

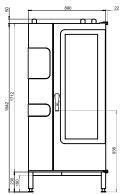
- Steam and vapour removal (built-in condensation hood)
- Grill model with grease collection
- Marine model
- Ethernet / LAN interface
- Available in various voltages
- · Sous-vide sensor, with external socket
- Core temperature sensor, with external socket



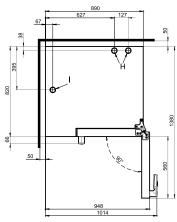
# Convotherm 4 easyDial Combi Steamer

# C4EBD20.10C ELECTRIC BOILER 20 x 1/1GN

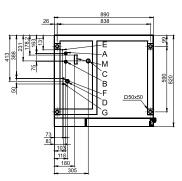
#### Front view



### View from above with wall clearances



#### Connection positions in appliance floor



- A Water connection (for boiler)
- **B** Water connection (for cleaning, recoil hand shower)
- Drain connection DN 50
- Electrical connection
- E Equipotential bonding
- Rinse aid connection
- **G** Cleaning agent connection
- H Air vent Ø 50 mm
- Ventilation port Ø 50 mm
- M Safety overflow 80 mm x 25 mm

#### DIMENSIONS

890 mm Width Depth 820 mm 1942 mm Weight 265 kg

#### PACKED DIMENSIONS

1165 mm 970 mm 2150 mm Depth Height Weight (including cleaning system) 305 kg Safety clearances\* 50 mm 50 mm Left (larger recommended for servicing) 50 mm Top (for ventilation) 500 mm \*Heat sources must lie at a minimum distance of 500 mm from the

#### INSTALLATION REQUIREMENTS

For precise installation instructions please refer to the units installation manual

#### LOADING CAPACITY

Max. number of food containers Shelf distance

68mm GN 1/1 (with standardloading trolley) 600 x 400 baking sheet (with appropriate loading trolley) Max. loading weight GN 1/1 / 600 x 400 Per combi steamer Per shelf 100 kg 15 kg

### ELECTRICAL SUPPLY

3N~ 400V 50/60Hz (3P+N+E) 38.9 kW Rated power consumption 56.2 A 63 A

RCD (GFCI), frequency converter Type A type B/F (optional)

Special voltage options available on request.
Connection to an energy optimisation system as standard.

#### WATER CONNECTION

Water supply

2 x G 3/4" permanent connection, optionally including connecting pipe (min. DN13 / 1/2")
Flow pressure 150 - 600 kPa (1.5 - 61

150 - 600 kPa (1.5 - 6 bar)

Appliance drain Permanent connection Drain version (recommended) or funnel waste trap

DN50 (min. internal Ø: 46 mm) Slope for waste-water pipe min. 3.5% (2°)

### WATER QUALITY

Total hardness

Cleaning, recoil hand shower, boiler 4-20 °dh / 70-360 ppm / 7-35 °TH / 5-25 °e

Properties

6.5 - 8.5 Cl- (chloride) max. 60 mg/l Cl<sub>2</sub> (free chlorine) SO<sub>4</sub><sup>2</sup>- (sulphate) max. 0.2 mg/l max. 150 mg/l max. 0.1 mg/l Temperature max. 40°C Electrical conductivity min. 20 µS/cm

#### **EMISSIONS**

Heat output 6900 kJ/h / 1.92 kW 8900 kJ/h / 2.47 kW Waste water temperature max. 80 °C max. 70 dBA Noise during operation

## MOFFR

Australia moffat.com.au

New Zealand moffat.co.nz

#### Australia Moffat Pty Limited

Victoria/Tasmania 740 Springvale Road Mulgrave, Victoria 3170 Ph 03-9518 3888 Fax 03-9518 3833 vsales@moffat.com.au www.moffat.com.au

New South Wales Ph 02-8833 4111 nswsales@moffat.com.au

South Australia Ph 03-9518 3888 vsales@moffat.com.au

Queensland Ph 07-3630 8600 gldsales@moffat.com.au

Western Australia Ph 08-9413 2400 wasales@moffat.com.au

#### New Zealand Moffat Limited

Christchurch 45 Illinois Drive Izone Business Hub Rolleston 7675 New Zealand Telephone +64 3-983 6600 Facsimile +64 3-983 6660 sales@moffat.co.nz

Auckland Ph +64 9-574 3150 sales@moffat.co.nz

In line with policy to continually develop and improve its products, Moffat Limited reserves the right to change specifications and design without notice

© Copyright Moffat Ltd AN.CON.S.1901



