



Convotherm 4 easyDial Combi Steamer

C4EBD10.10C ELECTRIC BOILER 11 x 1/1GN

- Boiler system
- ACS+ (Advanced Closed System +) operating modes: Steam, Combi-steam, Convection
- ACS+ Extra Functions:
 - Crisp&Tasty 5 moisture-removal settings
 - BakePro 5 levels of traditional baking
 - HumidityPro 5 humidity settings
 - Controllable fan 5 speed settings
- easyDial: all functions can be set on one operating level
- ConvoClean fully automatic cleaning system
- HygienicCare
- USB port integrated in the control panel
- TriColor indicator ring indicates the current operating status
- Steam generated by high-performance boiler outside the cooking chamber
- · Right-hinged appliance door





Standard Features

- ACS+ operating modes:
 - Steam (30-130°C) with guaranteed steam saturation
 - Combi-steam (30-250°C) with automatic humidity adjustment
 - Convection (30-250°C) with optimised heat transfer
- HygienicCare: safety through antibacterial surfaces
 - easyDial control panel
 - Door handle and recoil hand shower
- easyDial user interface:
 - Central control unit, Convotherm Dial (C-Dial)
 - Digital display
 - Regenerating function regenerates products to their peak level
 - 99 cooking profiles containing up to 9 steps
- Multi-point core temperature sensor
- Door handle with safety latch and sure-shut function
- RS232 and RS485 interface
- Data storage for HACCP figures
- Preheat and Cool down function
- ConvoClean fully automatic cleaning system, including optional single-measure dispensing

Options

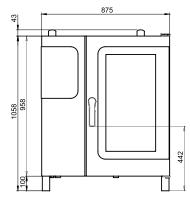
- Steam and vapour removal (built-in condensation hood)
- · Grill model with grease collection
- Marine model
- Ethernet / LAN interface
- Available in various voltages
- Sous-vide sensor, with external socket
- · Core temperature sensor, with external socket



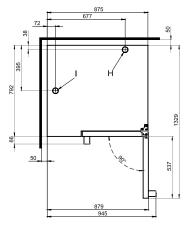
Convotherm 4 easyDial Combi Steamer

C4EBD10.10C ELECTRIC BOILER 11 x 1/1GN

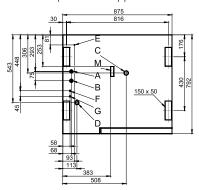
Front view



View from above with wall clearances



Connection positions in appliance floor



- A Water connection (for boiler)
- **B** Water connection (for cleaning, recoil hand shower)
- Drain connection DN 50
- Electrical connection
- E Equipotential bonding
- Rinse aid connection
- **G** Cleaning agent connection
- H Air vent Ø 50 mm
- Ventilation port Ø 50 mm
- M Safety overflow 80 mm x 25 mm

DIMENSIONS

875 mm Width Depth 792 mm 1058 mm Weight 135 kg

PACKED DIMENSIONS

Width 1110 mm 940 mm 1280 mm Weight (including cleaning system) 165 kg Safety clearances* 50 mm Left (larger recommended for servicing) 50 mm Top (for ventilation)

INSTALLATION REQUIREMENTS

For precise installation instructions please refer to the units installation manual

*Heat sources must lie at a minimum distance of 500 mm from the

LOADING CAPACITY

Max. number of food containers

Shelf distance 68mm GN 1/1 (with standard rack) 600 x 400 baking sheet (with appropriate rack) Max. loading weight GN 1/1 / 600 x 400 Per combi steamer 50 kg

Per shelf ELECTRICAL SUPPLY

3N~ 400V 50/60Hz (3P+N+E) 19.5 kW 28.1 A 35 A Rated current RCD (GFCI), frequency converter (singlephase) (recommended), type B/F (optional)

Special voltage options available on request.
Connection to an energy optimisation system as standard.

WATER CONNECTION

Water supply

 $2\,x\,G\,3/4"$ permanent connection, optionally including 2 x G 3/4" permanent connectation, connecting pipe (min. DN13 / 1/2")

150 - 600 kPa (1.5 - 6 bar)

Appliance drain Permanent connection Drain version

(recommended) or funnel waste trap DN50 (min. internal Ø: 46 mm) Slope for waste-water pipe

WATER QUALITY

Drinking water Total hardness

4-20 °dh / 70-360 ppm / 7-35 °TH / 5-25 °e Cleaning, recoil hand shower, boiler

Cl- (chloride) max. 60 mg/l Cl2 (free chlorine) max. 0.2 mg/l SO₄²- (sulphate) max. 150 mg/l Fe (iron) Temperature max. 0.1 mg/l max. 40°C Electrical conductivity min. 20 μS/cm

EMISSIONS Heat output

Latent heat 3500 kJ/h / 0.97 kW Sensible heat 4500 kJ/h / 1.25 kW max. 80 °C Waste water temperature Noise during operation max. 70 dBA

STACKING KIT

Permitted combinations (Flectric on electric appliance)

6.10 on 10.10

MOFFR

Australia moffat.com.au

New Zealand moffat.co.nz

Australia Moffat Pty Limited

Victoria/Tasmania 740 Springvale Road Mulgrave, Victoria 3170 Ph 03-9518 3888 Fax 03-9518 3833 vsales@moffat.com.au www.moffat.com.au

New South Wales Ph 02-8833 4111 nswsales@moffat.com.au

South Australia Ph 03-9518 3888 vsales@moffat.com.au

15 kg

Queensland Ph 07-3630 8600 gldsales@moffat.com.au

Western Australia Ph 08-9413 2400 wasales@moffat.com.au

New Zealand Moffat Limited

Christchurch 45 Illinois Drive Izone Business Hub Rolleston 7675 New Zealand Telephone +64 3-983 6600 Facsimile +64 3-983 6660 sales@moffat.co.nz

Auckland Ph +64 9-574 3150 sales@moffat.co.nz

In line with policy to continually develop and improve its products, Moffat Limited reserves the right to change specifications and design without notice

© Copyright Moffat Ltd



