



Convotherm 4 easyTouch Combi Steamer

C4EBT12.20CD ELECTRIC BOILER 24 x 1/1GN or 12 x 2/1GN

- Boiler system
- ACS+ (Advanced Closed System +) operating modes: Steam, Combi-steam, Convection
- ACS+ Extra Functions:
 - Crisp&Tasty 5 moisture-removal settings
 - BakePro 5 levels of traditional baking
 - HumidityPro 5 humidity settings
 - Controllable fan 5 speed settings
- easyTouch 9" full-touch screen
- ConvoClean+ fully automated cleaning system with eco, express and regular modes, including optional single-measure dispensing
- Ethernet / LAN interface
- HygienicCare
- USB port integrated in the control panel
- Steam generated by high performance boiler outside the cooking chamber
- Right-hinged appliance door
- · Disappearing door



Standard Features

- ACS+ operating modes:
 - Steam (30-130°C) with guaranteed steam saturation
 - Combi-steam (30-250°C) with automatic humidity adjustment
- Convection (30-250°C) with optimised heat transfer
- - easyTouch control panel
 - Door handle and recoil hand shower
- easyTouch user interface:
 - Full 9" full-touch screen
 - Press&Go automatic cooking using quick-select buttons
 - TrayTimer load management for different products at the same time
 - Regenerate+ versatile regenerating function with preselect
 - ecoCooking energy-save function
 - Low-temperature cooking / Delta-T cooking
 - Cook&Hold cooking and holding in one process
 - 399 cooking profiles containing up to 20 steps
 - On-screen Help with topic-based video function
 - Starting time preselect

- · Multi-point core temperature sensor
- Door handle with safety latch
- · Built-in preheat bridge
- RS232 and RS485 interface
- Data storage for HACCP figures
- Preheat and Cool down function

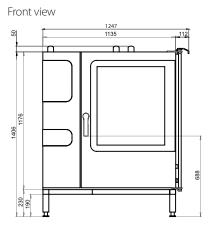
Options

- Steam and vapour removal (built-in condensation hood)
- · Marine model
- Available in various voltages
- Sous-vide sensor, with external socket
- Core temperature sensor, with external socket

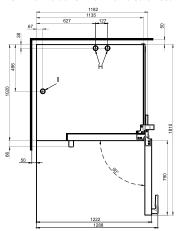


Convotherm 4 easyTouch Combi Steamer

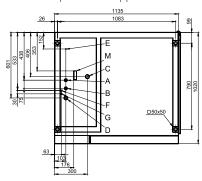
C4EBT12.20CD ELECTRIC BOILER 24 x 1/1GN or 12 x 2/1GN



View from above with wall clearances



Connection positions in appliance floor



- A Water connection (for boiler)
- Water connection (for cleaning, recoil hand shower)
- C Drain connection DN 50
- Electrical connection
- E Equipotential bonding
- Rinse aid connection
- **G** Cleaning agent connection
- H Air vent Ø 50 mm
- Ventilation port Ø 50 mm
- M Safety overflow 80 mm x 25 mm

DIMENSIONS

1247 mm Width Depth 1020 mm Weight 271kg

PACKED DIMENSIONS

1410 mm 1170 mm 1615 mm Depth Height Weight (including cleaning system) Safety clearances* 50 mm 160 mm Left (larger recommended for servicing) 50 mm

Top (for ventilation) 500 mm *Heat sources must lie at a minimum distance of 500 mm from the

INSTALLATION REQUIREMENTS

For precise installation instructions please refer to the units installation manual

LOADING CAPACITY

Max. number of food containers

Shelf distance	68mm
GN 1/1 (with standard loading trolley)	24
GN 2/1 (with standard loading trolley)	12
Max. loading weight GN 1/1 / 600 x 400	
Per combi steamer	120 kg
Per shelf	15 kg
ELECTRICAL SUPPLY	
2N 400\/ F0/60H= (2D+N+E)	

3N~ 400V 50/60Hz (3P+N+E)

33.7 kW Rated power consumption 48.7 A Rated current 50 A RCD (GFCI), frequency converter Type A (singlephase) (recommended),

Special voltage options available on request.
Connection to an energy optimisation system as standard.

WATER CONNECTION

Water supply

2 x G 3/4" permanent connection, optionally including

Appliance drain

(recommended) or funnel waste trap DN50 (min. internal Ø: 46 mm)

Slope for waste-water pipe

WATER QUALITY

Drinking water

Total hardness

4-20 °dh / 70-360 ppm / 7-35 °TH / 5-25 °e Cleaning, recoil hand shower, boiler

Properties max. 60 mg/l Cl- (chloride) Cl₂ (free chlorine) SO₄²- (sulphate) max. 0.2 mg/l max. 150 mg/l Fe (iron) max. 0.1 mg/l Temperature

EMISSIONS

Heat output

Electrical conductivity

6900 kJ/h / 1.92 kW 7800 kJ/h / 2.17 kW Latent heat Sensible heat max. 80 ° Waste water temperature Noise during operation max. 70 dBA

min. 20 µS/cm

MOFFR

Australia moffat.com.au

New Zealand moffat.co.nz

Australia Moffat Pty Limited

Victoria/Tasmania 740 Springvale Road Mulgrave, Victoria 3170 Ph 03-9518 3888 Fax 03-9518 3833 vsales@moffat.com.au www.moffat.com.au

New South Wales Ph 02-8833 4111 nswsales@moffat.com.au

South Australia Ph 03-9518 3888 vsales@moffat.com.au

Queensland Ph 07-3630 8600 gldsales@moffat.com.au

Western Australia Ph 08-9202 6820 bgarcia@moffat.com.au

New Zealand Moffat Limited

Christchurch 45 Illinois Drive Izone Business Hub Rolleston 7675 New Zealand Telephone +64 3-983 6600 Facsimile +64 3-983 6660 sales@moffat.co.nz

Auckland Ph +64 9-574 3150 sales@moffat.co.nz

In line with policy to continually develop and improve its products, Moffat Limited reserves the right to change specifications and design without notice

© Copyright Moffat Ltd AN.CON.S.1702



